# TECHNICAL SPECIFICATIONS

## **B5VM Series**



23 SEER Residential System
Indoor Sections
Variable Speed Air Handler
C6 Series
Residential Indoor Coils with EXV



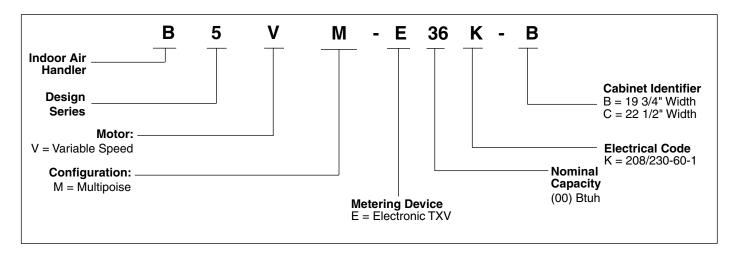
### **WARRANTY**

This product offers a 10-year all-parts warranty when registered. See current warranty document or visit our consumer web site listed on the back of this document for warranty details.

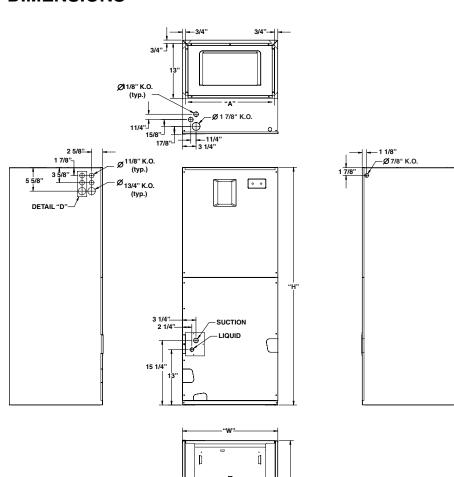
#### **FEATURES and BENEFITS**

- **Durable**, **Attractive Cabinet** Designed using galvanized steel. The door is also galvanized steel, with a polyester urethane finish. The 950 hour salt spray finish resists corrosion 50% better than comparable units. The plastic drain pan is corrosion-resistant.
- Multi-poised Can be used in horizontal, upflow, downflow and vertical applications.
- Increased Efficiencies Air conditioning efficiencies up to 23 SEER.
- Variable Speed Motor Advanced technology allows for automatic selection of cooling airflows and heating airflows to match any application.
- Quiet Blower Operation Extra quiet and smooth blower on and off cycles.
- Reduced air stratification This results in improved air quality by optimizing humidity removal and filtration capabilities.
- **Ease-of-Service** Plug-in wire connections and built-in filter rack makes the air handler easy to service.
- Plug-in Heater Kits Available in 5 kw 30 kw
- Air Handler Control Board Controls time-sequencing of heat stages with field-selectable sequence timing.
- Breaker Accessibility Breaker accessible from front of unit when heater is applied.
- No Fasteners on Sides or Back Smooth surfaces for ease of installation.
- Cabinet Insulation 1" insulation with an R-value of 4.2 contributes to quiet operation and prevents cabinet sweating in difficult applications.

### **B5 AIR HANDLER MODEL IDENTIFICATION CODE**



### **DIMENSIONS**



### **SPECIFICATIONS**

Model Number B5VM-	*E36K-B	*E48K-C
Nominal cooling capacity - BTUh <sup>1</sup>	36000	48000
Metering Device	EXV	EXV
Maximum Available Auxilary Heat	20	30
Nominal Blower Size (Dia. x Width)	11 x 8	11 x 10
Motor Hp-speeds-type	1/2-VS	3/4-VS
Filter Size (supplied internal filter rack) <sup>2</sup>	18x20x1	20x20x1
Approximate Shipping Weight, lbs	114	154
Height, "H", in.	49-5/16	55-15/16
Width, "W", in.	19-11/16	22-7/16
Supply Air Outlet Dimension, in.	12-7/8 x 18-1/4	12-7/8 x 21
Ref. Connection Sizes, in. (suc./liq.)	7/8 - 3/8	7/8 - 3/8
Range SCFM	500-1110	680-1455

<sup>&</sup>lt;sup>1</sup> See current ARI Directory for certified combinations and ratings.
<sup>2</sup> Filter is not supplied with unit.

### **ELECTRICAL DATA**

			Variable Speed Air Handler							
			Min. Circuit Max. Over- Ampacity Current Protection							
Model Number H6HK-	Voltage	KW	Circuit A	Circuit B	Circuit C	Single Circuit	Circuit A	Circuit B	Circuit C	Single Circuit
005H-XX	240	4.8	-	-	-	32.3	-	-	-	40
008H-XX	240	7.5	-	-	-	46.3	-	-	-	50
010H-XX	240	9.6	-	-	-	57.3	-	-	-	60
015H-XX	240	14.4	57.3	25.0	-	82.3	60	30	-	90
020H-XX	240	19.2	57.3	50.0	-	107.3	60	60	-	125
025H-XX	240	24.0	57.3	50.0	25.0	132.3	60	60	30	150
030H-XX	240	28.8	57.3	50.0	50.0	157.3	60	60	60	175
005H-XX	208	3.6	-	-	-	28.9	-	-	-	30
008H-XX	208	5.6	-	-	-	40.9	-	-	-	50
010H-XX	208	7.2	-	-	-	50.5	-	-	-	60
015H-XX	208	10.8	50.5	21.6	-	72.2	60	25	-	80
020H-XX	208	14.4	50.5	43.3	-	93.8	60	50	-	100
025H-XX	208	18.0	50.5	43.3	21.6	115.4	60	50	25	125
030H-XX	208	21.6	50.5	43.3	43.3	137.1	60	50	50	150

### **ACCESSORIES**

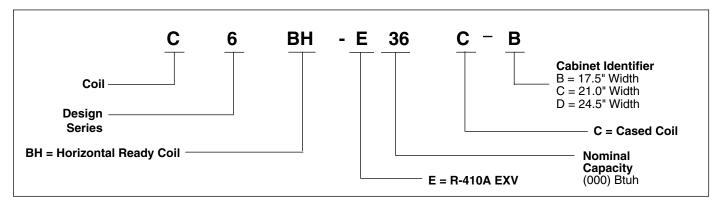
Accessory Kit Deceription	Cabinet Size		Order	
Accessory Kit Description	В	С	Number	
Down flow adapter kit	Х		919321	
Down-flow adaptor kit		Х	919322	
Single circuit adaptor for 2 circuit breakers	х	х	913874	
Single circuit adaptor for 3 circuit breakers	n/a	Х	913556	
Horizontal conversion kit for	Х		919405	
vertical-only units		Х	914730	

### 240V Single-Phase Heater Kit Application

_	Matched Units		Order Number		
Nominal KW	36K-B	48K-C	With Circuit Breakers	Without Circuit Breakers	
5	Х	Х	904407	904406	
8	Χ	Х	904409	904408	
10	Χ	Х	904412	904411	
15	Χ	Х	904414	n/a	
20	Χ	Х	904416	n/a	
25	n/a	Х	904417	n/a	
30	n/a	Х	904418	n/a	

#### C6 COIL

#### MODEL IDENTIFICATION CODE



#### **COIL DATA TABLES**

Model C6BH		E36-B	E36-C	E48-C	E48-D
Face Area (ft ^2)		5.58	5.58	6.42	6.42
Rows		3	3	3	3
Fins per inch		14	14	14	14
Refrigerant Flow Control		EXV	EXV	EXV	EXV
Nominal Airflow (cfm)		1,200	1,200	1,500	1,600
Pressure drop at nomina airflow (in w.c.)	I	0.21	0.21	0.30	0.30
Connections:	Liquid Line	3/8	3/8	3/8	3/8
Inches	Suction Line	3/4	7/8	7/8	7/8

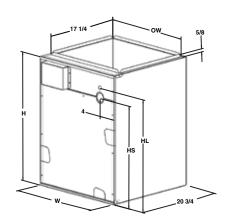


Figure 1. Cased Coil

#### Cased Coil Dimensions

Cabinet Identifier		Overall		Top Opening	Bottom Opening	Horizontal Drain Pan Extension	
			Н	Α	В	С	
В	E36	17 1/2	26	16 1/8	8 3/8	2 3/4	
С	E36	21	30	19 5/8	11 7/8	3 1/4	
С	E48	21	26	19 5/8	11 7/8	2 3/4	
D	E48	24 1/2	30	23 1/8	15 3/8	3 1/4	

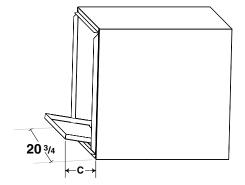










Figure 2. Horizontal Left Configuration with Drain Pan Extension

#### **GENERAL TERMS OF LIMITED WARRANTY**

NORDYNE will furnish a replacement for any part of this product which fails in normal use and service within the first ten years of installation, in accordance with the terms of the warranty.

For complete details of the Limited Warranty, including applicable terms and conditions, see your local installer or contact the NORDYNE warranty department for a copy.