

# SUBMITTALS

# **Connect Series**

Rev. Oct. 2022



OutdoorIndoorAUH2436ZGDA1 / UUY24ZGDAAAUH2436ZGDA1 / UUY36ZGDAAAUH4860ZGDA1 / UUY48ZGDAAAUH4860ZGDA1 / UUY60ZGDAAAUH2436ZGDA2 / UUY24ZGDABAUH2436ZGDA2 / UUY36ZGDABAUH4860ZGDA2 / UUY48ZGDABAUH4860ZGDA2 / UUY48ZGDABAUH4860ZGDA2 / UUY48ZGDAB



For more information visit us: www.geappliances.com/ductless



#### **Revision History**

Rev. May 2020 - Submittal edition release.
Rev. July 2020 - Added 48 & 60K units.
Rev. Aug. 2020 - Controller updates.
Rev. Sept. 2020 - Piping updates.
Rev. Feb. 2021 - 24K Energy Star update.
Rev. April 2021 - OD unit diagram updates.
Rev. May 2021 - High static systems added.
Rev. Oct. 2022 - Clarification of ODU series generation



# 24K SIDE DISCHARGE HEAT PUMP SYSTEM AUH2436ZGDA1 / UUY24ZGDAA

Job Name:	Approval:
Purchaser:	Date:
Submitted To:	Submitted By:
Construction:	Unit:
Reference:	Drawing #:

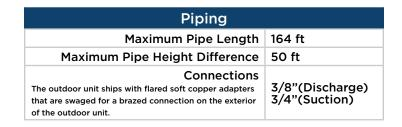


Electrical Requirement				
Power Supply	208/230V, 1 Phase, 60 HZ			
Operating Voltage Range	187~253 VAC			
Control Voltage	24VAC			
Recommended Fuse/Breaker Size	Indoor: 15A Electric Heater: 8kW: 45A			
Outdoor MCA/MOP	25A/37A			

Operating Range				
Cooling	5~129°F (-5~54°C)			
Heating	-22~75°F (-30~24°C)			

Cooling Performance				
Rated Cooling Capacity 24,000 BTU				
SEER	20			
EER	12.5			
Moisture Removal	6.03 Pt./Hr			

Heating Performance				
Rated Heating Capacity 24,000 BTU				
HSPF	10.5			
Supplemental Electric Heat (optional)	8kW			



### ACCESSORIES

**Electric Heat Kit** 8kW Heater with 45A breaker (Model# UAZEH08W)

Intertek

GE APPLIANCES a Haier company

CERTIFIED



# 24K SIDE DISCHARGE HEAT PUMP SYSTEM AUH2436ZGDA1 / UUY24ZGDAA

Outdoor Unit AUH2436ZGDA				
Compressor	DC Inverter Driven Rotary			
Uncrated Dimension (HxWxD)	32 1/4 x 37 x 18 1/8 (820 x 940 x 460 mm)			
Crated (HxWxD)	38 1/4 x 42 3/4 x 22 1/2 (972 x 1086 x 572 mm)			
Outdoor Sound Rating dB	57			
Weight (Ship/Net)	240.3/217.2 lbs			
Factory Refrigerant Charge	R-410A (9.26 lbs)			

Indoor Unit UUY24ZGDAA				
Uncrated Dimension (HxWxD)	48 1/4 x 21 1/4 x 21 1/4 (1226 x 540 x 540 mm)			
Crated (HxWxD)	50 1/2 x 26 x 23 3/4 (1283 x 660 x 603 mm)			
Airflow CFM	940			
Maximum Static Pressure W.C.	.5			
Indoor Sound Level dB	49			
Weight (Ship/Net)	169.8/156.5 lbs			

#### **HEATING CAPACITY DATA**

	Indoor Set Temperature					
Outdoor	60°F (15°	C)	70°F (21°C)		80°F (27°C)	
Air Temp DB	Maximum Heating Capacity (Btu/h)	Power Usage (w)	Max Heating Capacity (Btu/h)	Power Usage (w)	Max Heating Capacity (Btu/h)	Power Usage (w)
-22°F (-30°C)	18,900	3,800	18,700	3,920	18,300	3,960
-15°F (-26°C)	22,200	3,900	22,000	4,000	21,500	4,040
-5°F (-21°C)	24,200	4,000	24,000	4,200	23,500	4,240
5°F (-15°C)	24,200	3,000	24,000	3,350	23,500	3,380
17°F (-8°C)	25,000	2,700	24,000	2,900	23,500	3,460
32°F (0°C)	25,000	2,285	24,000	2,300	23,500	2,530
47°F (8°C)	27,000	1,930	26,000	1,980	24,500	2,100
60°F (15°C)	29,000	2,000	28,000	2,100	26,000	2,200

#### **COOLING CAPACITY DATA**

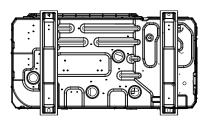
	Indoor Set Temperature								
Outdoor	70°F (21°C)			75°F (24°C)			80°F (27°C)		
Air Temp DB	Total Capacity (Btu/h)	Power Usage (w)	SHR	Total Capacity (Btu/h)	Power Usage (w)	SHR	Total Capacity (Btu/h)	Power Usage (w)	SHR
50°F (10°C)	17,600	1,250	79%	20,400	1,320	79%	24,000	1,370	79%
65°F (18°C)	17,600	1,300	80%	20,400	1,400	80%	24,000	1,450	80%
75°F (24°C)	17,600	1,350	80%	20,400	1,520	80%	24,000	1,530	80%
85°F (30°C)	17,600	1,520	80%	20,400	1,710	80%	25,000	1,870	80%
95°F (35°C)	17,600	1,900	80%	20,400	1,850	80%	25,000	2,150	80%
105°F (41°C)	17,600	2,280	79%	20,400	2,250	79%	24,000	2,340	79%
115°F (46°C)	17,600	2,500	81%	20,400	2,600	81%	24,000	2,700	81%

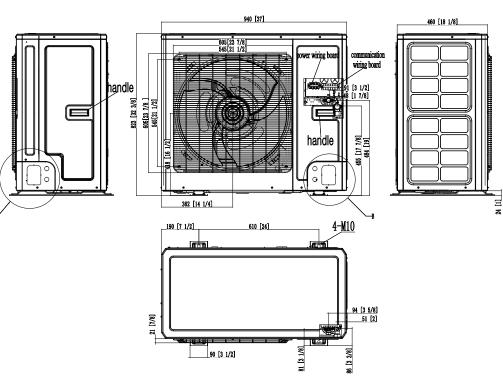
- Capacity output and power usage are measured approximately at 50% indoor RH.

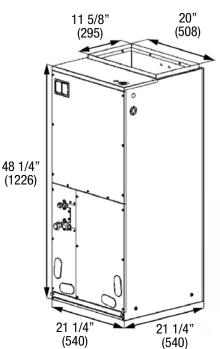
Capacities are obtained at standard piping length of each outdoor model

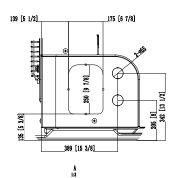


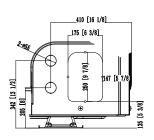
# 24K SIDE DISCHARGE HEAT PUMP SYSTEM AUH2436ZGDA1 / UUY24ZGDAA















# 36K SIDE DISCHARGE HEAT PUMP SYSTEM AUH2436ZGDA1 / UUY36ZGDAA

Job Name:	Approval:
Purchaser:	Date:
Submitted To:	Submitted By:
Construction:	Unit:
Reference:	Drawing #:



Electrical Requirement				
Power Supply	208/230V, 1 Phase, 60 HZ			
Operating Voltage Range	187~253 VAC			
Control Voltage	24VAC			
Recommended Fuse/Breaker Size	Indoor: 15A Electric Heater: 8kW: 45A			
Outdoor MCA/MOP	25A/37A			

Operating Range				
Cooling	5~129°F (-5~54°C)			
Heating	-22~75°F (-30~24°C)			

Cooling Performance			
Rated Cooling Capacity	36,000 BTU		
SEER	18		
EER	11		
Moisture Removal	6.03 Pt./Hr		

Heating Performance		
Rated Heating Capacity	36,000 BTU	
HSPF 10		
Supplemental Electric Heat (optional) 8kW		

Piping	
Maximum Pipe Length	164 ft
Maximum Pipe Height Difference	50 ft
Connections The outdoor unit ships with flared soft copper adapters that are swaged for a brazed connection on the exterior of the outdoor unit.	3/8"(Discharge) 3/4"(Suction)

### ACCESSORIES

Electric Heat Kit 8kW Heater with 45A breaker (Model# UAZEH08W)







# 36K SIDE DISCHARGE HEAT PUMP SYSTEM AUH2436ZGDA1 / UUY36ZGDAA

Outdoor Unit AUH2436ZGDA				
Compressor	DC Inverter Driven Rotary			
Uncrated Dimension (HxWxD)	32 1/4 x 37 x 18 1/8 (820 x 940 x 460 mm)			
Crated (HxWxD)	38 1/4 x 42 3/4 x 22 1/2 (972 x 1086 x 572 mm)			
Outdoor Sound Rating dB	57			
Weight (Ship/Net)	240.3/217.2 lbs			
Factory Refrigerant Charge	R-410A (9.26 lbs)			

Indoor Unit UUY36ZGDAA			
Uncrated Dimension (HxWxD)	48 1/4 x 21 1/4 x 21 1/4 (1226 x 540 x 540 mm)		
Crated (HxWxD)	50 1/2 x 26 x 23 3/4 (1283 x 660 x 603 mm)		
Airflow CFM	1000		
Maximum Static Pressure W.C.	.5		
Indoor Sound Level dB	49		
Weight (Ship/Net)	169.8/156.5 lbs		

#### HEATING CAPACITY DATA

	Indoor Set Temperature					
Outdoor	60°F (15°C)		70°F (21°C)		80°F (27°C)	
Air Temp DB	Maximum Heating Capacity (Btu/h)	Power Usage (w)	Max Heating Capacity (Btu/h)	Power Usage (w)	Max Heating Capacity (Btu/h)	Power Usage (w)
-22°F (-30°C)	18,600	4,060	18,400	4,150	18,000	4,190
-15°F (-26°C)	21,300	4,340	21,100	4,430	20,600	4,470
-5°F (-21°C)	25,500	4,530	25,200	4,630	24,800	4,670
5°F (-15°C)	31,000	4,200	30,000	4,800	26,000	4,200
17°F (-8°C)	37,000	4,800	36,000	5,450	31,000	4,800
32°F (0°C)	37,000	4,200	36,000	4,800	33,000	4,850
47°F (8°C)	38,500	3,150	38,000	3,600	33,000	3,100
60°F (15°C)	38,500	2,900	38,000	3,150	30,000	2,700

#### **COOLING CAPACITY DATA**


	Indoor Set Temperature								
Outdoor	70°F (21°C) 75			<b>75</b> °	°F (24°C)		80°F (27°C)		
Air Temp DB	Total Capacity (Btu/h)	Power Usage (w)	SHR	Total Capacity (Btu/h)	Power Usage (w)	SHR	Total Capacity (Btu/h)	Power Usage (w)	SHR
50°F (10°C)	23,400	2,200	70%	30,600	2,400	70%	36,000	2,500	70%
65°F (18°C)	23,400	2,280	70%	30,600	2,500	70%	36,000	2,600	70%
75°F (24°C)	23,400	2,350	70%	30,600	2,600	70%	36,000	2,700	70%
85°F (30°C)	23,400	2,400	70%	30,600	2,800	70%	37,000	3,100	70%
95°F (35°C)	23,400	2,610	70%	30,600	3,100	70%	37,000	3,600	70%
105°F (41°C)	23,400	3,680	69%	30,600	4,370	69%	36,000	4,400	69%
115°F (46°C)	21,450	3,440	71%	28,050	4,080	71%	33,000	4,100	71%

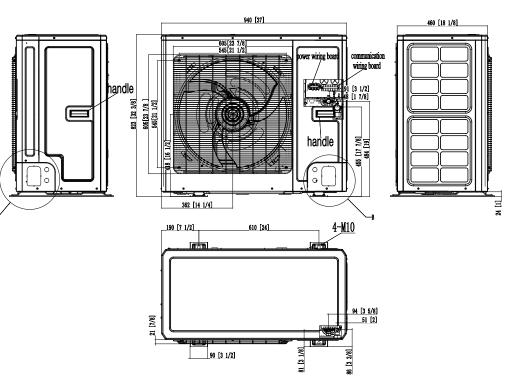
• Capacity output and power usage are measured approximately at 50% indoor RH.

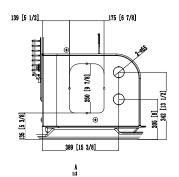
• Capacities are obtained at standard piping length of each outdoor model

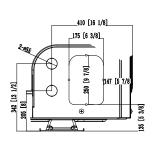


# 36K SIDE DISCHARGE HEAT PUMP SYSTEM AUH2436ZGDA1 / UUY36ZGDAA

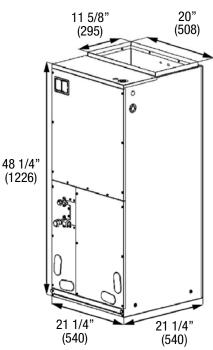














## 48K SIDE DISCHARGE HEAT PUMP SYSTEM AUH4860ZGDA1 / UUY48ZGDAA

Job Name:	Approval:
Purchaser:	Date:
Submitted To:	
Construction:	Unit:
Reference:	Drawing #:



### ACCESSORIES

#### **Electric Heat Kit**

15kW Heater with 30A and 60A breakers (Model# UAZEH15A)

Electrical Requirement		
Power Supply	208/230V, 1 Phase, 60 HZ	
Operating Voltage Range	187~253 VAC	
Control Voltage	24VAC	
Recommended Fuse/Breaker Size	Indoor: 15A Electric Heater: 15kW: 30A + 60A	
Outdoor MCA/MOP	35A/45A	

Operating Range		
Cooling	5~129°F (-5~54°C)	
Heating	-22~75°F (-30~24°C)	

Cooling Performance			
Rated Cooling Capacity	48,000 BTU		
SEER	18		
EER	11		
Moisture Removal	6.03 Pt./Hr		

Heating Performance		
Rated Heating Capacity 48,000 BTU		
HSPF	10.5	
Supplemental Electric Heat (optional)	15kW	

Piping	
Maximum Pipe Length	98 ft
Maximum Pipe Height Difference	50 ft
Connections The outdoor unit ships with flared soft copper adapters that are swaged for a brazed connection on the exterior of the outdoor unit.	3/8"(Discharge) 3/4"(Suction)







# 48K SIDE DISCHARGE HEAT PUMP SYSTEM AUH4860ZGDA1 / UUY48ZGDAA

Outdoor Unit AUH4860ZGDA			
Compressor	DC Inverter Driven Rotary		
Uncrated Dimension (HxWxD)	53 3/4 x 42 3/4 x 14 5/8 (1365 x 1085 × 370 mm)		
Crated (HxWxD)	59 1/4 x 45 3/8 x 19 3/8 (1505 x 1153 × 493 mm)		
Outdoor Sound Rating dB	58		
Weight (Ship/Net)	308.6/337.3 lbs		
Factory Refrigerant Charge	R-410A (13.78 lbs)		

Indoor Unit UUY48ZGDAA			
Uncrated Dimension (HxWxD)	57 x 24 3/4 x 21 1/4 (1448 x 630 × 540 mm)		
Crated (HxWxD)	59 3/8 x 27 2/8 x 26 (1508 x 693 × 660 mm)		
Airflow CFM	1470		
Maximum Static Pressure W.C.	.6		
Indoor Sound Level dB	50		
Weight (Ship/Net)	202.8/218.3 lbs		

#### HEATING CAPACITY DATA

	Indoor Set Temperature					
Outdoor	60°F (15°C)		70°F (21°C)		80°F (27°C)	
Air Temp DB	Maximum Heating Capacity (Btu/h)	Power Usage (w)	Max Heating Capacity (Btu/h)	Power Usage (w)	Max Heating Capacity (Btu/h)	Power Usage (w)
-22°F (-30°C)	26,600	5,580	26,400	5,700	25,800	5,750
-15°F (-26°C)	30,000	5,780	28,500	5,900	27,900	5,960
-5°F (-21°C)	34,500	6,070	34,200	6,200	33,500	6,260
5°F (-15°C)	43,900	6,470	43,000	6,920	39,700	6,660
17°F (-8°C)	48,500	5,980	48,000	6,880	44,000	6,480
32°F (0°C)	48,500	5,680	48,000	5,800	47,000	5,860
47°F (8°C)	48,500	3,850	50,000	4,210	47,500	4,320
60°F (15°C)	52,500	4,560	52,000	4,650	49,000	4,250

#### **COOLING CAPACITY DATA**

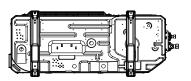
	Indoor Set Temperature								
Outdoor	70°F (21°C)		75°F (24°C)		80°F (27°C)				
Air Temp DB	Total Capacity (Btu/h)	Power Usage (w)	SHR	Total Capacity (Btu/h)	Power Usage (w)	SHR	Total Capacity (Btu/h)	Power Usage (w)	SHR
50°F (10°C)	29,640	2,580	71%	40,800	3,000	71%	48,000	3,400	73%
65°F (18°C)	29,800	2,650	73%	40,800	3,560	73%	48,000	3,750	73%
75°F (24°C)	31,200	2,980	72%	40,800	3,650	72%	48,000	3,850	72%
85°F (30°C)	31,200	3,140	73%	40,800	3,850	73%	48,900	4,100	73%
95°F (35°C)	31,200	3,480	73%	40,800	4,130	73%	48,900	4,720	73%
105°F (41°C)	29,800	4,020	71%	40,800	5,030	71%	48,000	5,300	71%
115°F (46°C)	27,270	3,880	74%	35,400	4,710	74%	43,500	4,860	74%

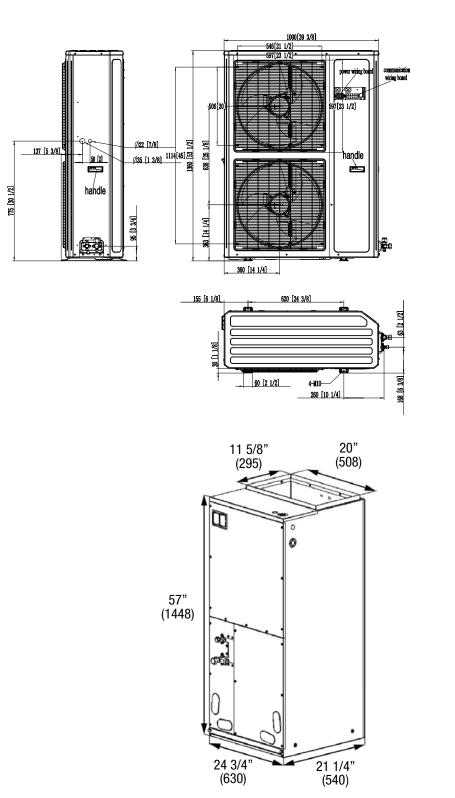
• Capacity output and power usage are measured approximately at 50% indoor RH.

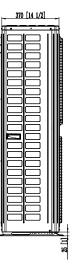
• Capacities are obtained at standard piping length of each outdoor model



# 48K SIDE DISCHARGE HEAT PUMP SYSTEM AUH4860ZGDA1 / UUY48ZGDAA









## 60K SIDE DISCHARGE HEAT PUMP SYSTEM AUH4860ZGDA1 / UUY60ZGDAA

Job Name:	Approval:
Purchaser:	Date:
Submitted To:	Submitted By:
Construction:	Unit:
Reference:	Drawing #:



### ACCESSORIES

#### **Electric Heat Kit**

15kW Heater with 30A and 60A breakers (Model# UAZEH15A)

Electrical Requirement			
Power Supply	208/230V, 1 Phase, 60 HZ		
Operating Voltage Range	187~253 VAC		
Control Voltage	24VAC		
Recommended Fuse/Breaker Size	Indoor: 15A Electric Heater: 15kW: 30A + 60A		
Outdoor MCA/MOP	35A/45A		

Operating Range			
Cooling	5~129°F (-5~54°C)		
Heating	-22~75°F (-30~24°C)		

Cooling Performance			
Rated Cooling Capacity	54,000 BTU		
SEER	17		
EER	10.5		
Moisture Removal	6.03 Pt./Hr		

Heating Performance			
Rated Heating Capacity 54,000 BTU			
HSPF	10		
Supplemental Electric Heat (optional)	15kW		

Piping	
Maximum Pipe Length	98 ft
Maximum Pipe Height Difference	50 ft
Connections The outdoor unit ships with flared soft copper adapters that are swaged for a brazed connection on the exterior of the outdoor unit.	3/8"(Discharge) 3/4"(Suction)







# 60K SIDE DISCHARGE HEAT PUMP SYSTEM AUH4860ZGDA1 / UUY60ZGDAA

Outdoor Unit AUH4860ZGDA			
Compressor	DC Inverter Driven Rotary		
Uncrated Dimension (HxWxD)	53 3/4 x 42 3/4 x 14 5/8 (1365 x 1085 × 370 mm)		
Crated (HxWxD)	59 1/4 x 45 3/8 x 19 3/8 (1505 x 1153 × 493 mm)		
Outdoor Sound Rating dB	58		
Weight (Ship/Net)	308.6/337.3 lbs		
Factory Refrigerant Charge	R-410A (13.78 lbs)		

Indoor Unit UUY60ZGDAA				
Uncrated Dimension (HxWxD)	57 x 24 3/4 x 21 1/4 (1448 x 630 × 540 mm)			
Crated (HxWxD)	59 3/8 x 27 2/8 x 26 (1508 x 693 × 660 mm)			
Airflow CFM	1600			
Maximum Static Pressure W.C.	.6			
Indoor Sound Level dB	51			
Weight (Ship/Net)	202.8/218.3 lbs			

#### HEATING CAPACITY DATA

	Indoor Set Temperature					
Outdoor 60°F (15°C)		C)	70°F (21°	C)	80°F (27°C)	
Air Temp DB	Maximum Heating Capacity (Btu/h)	Power Usage (w)	Max Heating Capacity (Btu/h)	Power Usage (w)	Max Heating Capacity (Btu/h)	Power Usage (w)
-22°F (-30°C)	28,400	6,220	27,000	6,350	26,000	6,410
-15°F (-26°C)	33,000	6,370	32,000	6,700	31,000	6,560
-5°F (-21°C)	38,000	6,610	37,000	7,000	35,000	6,820
5°F (-15°C)	45,000	6,960	44,000	7,160	42,000	7,170
17°F (-8°C)	50,000	6,660	49,000	7,100	45,000	6,870
32°F (0°C)	55,000	6,470	54,000	6,600	52,000	6,660
47°F (8°C)	55,000	4,400	56,000	5,300	52,000	5,050
60°F (15°C)	60,600	5,300	60,000	5,400	50,000	4,400

#### **COOLING CAPACITY DATA**

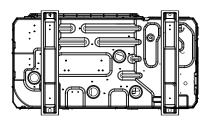
	Indoor Set Temperature								
Outdoor	70°F (21°C)			75°F (24°C)			80°F (27°C)		
Air Temp DB	Total Capacity (Btu/h)	Power Usage (w)	SHR	Total Capacity (Btu/h)	Power Usage (w)	SHR	Total Capacity (Btu/h)	Power Usage (w)	SHR
50°F (10°C)	30,500	2,680	70%	45,900	3,900	70%	54,000	4,120	69%
65°F (18°C)	30,500	2,720	69%	45,900	4,030	70%	54,000	4,250	70%
75°F (24°C)	32,100	3,100	70%	45,900	4,180	70%	54,000	4,400	70%
85°F (30°C)	32,100	3,250	70%	45,900	4,320	70%	55,000	4,650	70%
95°F (35°C)	32,100	3,600	70%	45,900	4,790	70%	55,000	5,410	70%
105°F (41°C)	30,100	4,100	69%	45,900	6,200	69%	54,000	6,650	69%
115°F (46°C)	28,000	4,000	71%	36,000	5,000	71%	46,000	5,700	71%

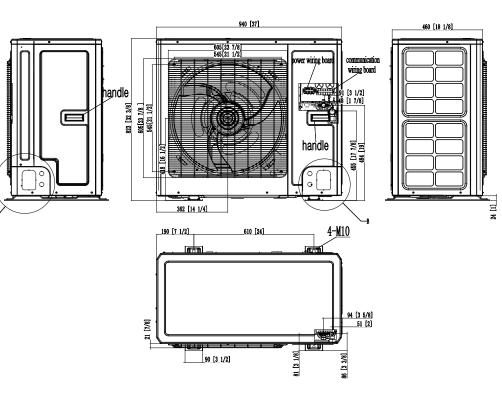
• Capacity output and power usage are measured approximately at 50% indoor RH.

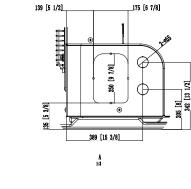
Capacities are obtained at standard piping length of each outdoor model

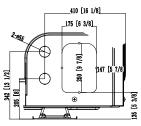


# 60K SIDE DISCHARGE HEAT PUMP SYSTEM AUH4860ZGDA1 / UUY60ZGDAA

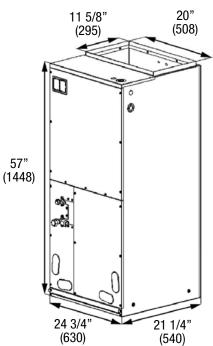








B 1:2





## 24K SIDE DISCHARGE HIGH STATIC HEAT PUMP SYSTEM AUH2436ZGDA2 / UUY24ZGDAB

Job Name:	Approval:	
Purchaser:	Date:	
Submitted To:		
Construction:	Unit:	
Reference:	Drawing #:	



Electrical Requirement				
Power Supply	208/230V, 1 Phase, 60 HZ			
Operating Voltage Range	187~253 VAC			
Control Voltage	24VAC			
Recommended Fuse/Breaker Size	Indoor: 15A Electric Heaters: 5kW: 30A 8kW: 45A 10kW: 60A			
Outdoor MCA/MOP	24A/35A			

Operating Range					
Cooling 5~129°F (-5~54°					
Heating	-22~75°F (-30~24°C)				

Cooling Performance				
Rated Cooling Capacity 24,000 BTU				
SEER	20			
EER	12.5			
Moisture Removal	6.03 Pt./Hr			

Heating Performance				
Rated Heating Capacity 24,000 BTU				
HSPF	10.5			
Supplemental Electric Heat (optional) 5kW, 8kW, 10kW				

Piping	
Maximum Pipe Length	164 ft
Maximum Pipe Height Difference	50 ft
Connections The outdoor unit ships with flared soft copper adapters that are swaged for a brazed connection on the exterior of the outdoor unit.	3/8" (Discharge) 3/4" (Suction)

### ACCESSORIES

#### **Electric Heat Kits**

5kW Heater with 30A breaker (Model# UAZEH05A) 8kW Heater with 45A breaker (Model# UAZEH08A) 10kW Heater with 60A breaker (Model# UAZEH10A)





For more information visit us: www.geappliances.com/ductless



## 24K SIDE DISCHARGE HIGH STATIC HEAT PUMP SYSTEM AUH2436ZGDA2 / UUY24ZGDAB

Outdoor Unit AUH2436ZGDA				
Compressor	DC Inverter Driven Rotary			
Uncrated Dimension (HxWxD)	32 1/4 x 37 x 18 1/8 (820 x 940 x 460 mm)			
Crated (HxWxD)	38 1/4 x 42 3/4 x 22 1/2 (972 x 1086 x 572 mm)			
Outdoor Sound Rating dB	57			
Weight (Ship/Net)	240.3/217.2 lbs			
Factory Refrigerant Charge	R-410A (9.81 lbs)			

Indoor Unit UUY24ZGDAB				
Uncrated Dimension (HxWxD)	48 1/4 x 21 1/4 x 21 1/4 (1226 x 540 x 540 mm)			
Crated (HxWxD)	50 1/2 x 26 x 23 3/4 (1283 x 660 x 603 mm)			
Airflow CFM	960			
Maximum Static Pressure W.C.	1.0			
Indoor Sound Level dB	47			
Weight (Ship/Net)	169.8/156.5 lbs			

#### **HEATING CAPACITY DATA**

	Indoor Set Temperature					
Outdoor	60°F (15°C)		70°F (21°C)		80°F (27°C)	
Air Temp DB	Maximum Heating Capacity (Btu/h)	Power Usage (w)	Max Heating Capacity (Btu/h)	Power Usage (w)	Max Heating Capacity (Btu/h)	Power Usage (w)
-22°F (-30°C)	18,900	3,800	18,700	3,920	18,300	3,960
-15°F (-26°C)	22,200	3,900	22,000	4,000	21,500	4,040
-5°F (-21°C)	24,200	4,000	24,000	4,200	23,500	4,240
5°F (-15°C)	24,200	3,000	24,000	3,350	23,500	3,380
17°F (-8°C)	25,000	2,700	24,000	2,900	23,500	3,460
32°F (0°C)	25,000	2,285	24,000	2,300	23,500	2,530
47°F (8°C)	27,000	1,930	26,000	1,980	24,500	2,100
60°F (15°C)	29,000	2,000	28,000	2,100	26,000	2,200

#### **COOLING CAPACITY DATA**

	Indoor Set Temperature								
Outdoor	70°F (21°C)			75°F (24°C)			80°F (27°C)		
Air Temp DB	Total Capacity (Btu/h)	Power Usage (w)	SHR	Total Capacity (Btu/h)	Power Usage (w)	SHR	Total Capacity (Btu/h)	Power Usage (w)	SHR
50°F (10°C)	17,600	1,250	79%	20,400	1,320	79%	24,000	1,370	79%
65°F (18°C)	17,600	1,300	80%	20,400	1,400	80%	24,000	1,450	80%
75°F (24°C)	17,600	1,350	80%	20,400	1,520	80%	24,000	1,530	80%
85°F (30°C)	17,600	1,520	80%	20,400	1,710	80%	25,000	1,870	80%
95°F (35°C)	17,600	1,900	80%	20,400	1,850	80%	25,000	2,150	80%
105°F (41°C)	17,600	2,280	79%	20,400	2,250	79%	24,000	2,340	79%
115°F (46°C)	17,600	2,500	81%	20,400	2,600	81%	24,000	2,700	81%


• Capacity output and power usage are measured approximately at 50% indoor RH.

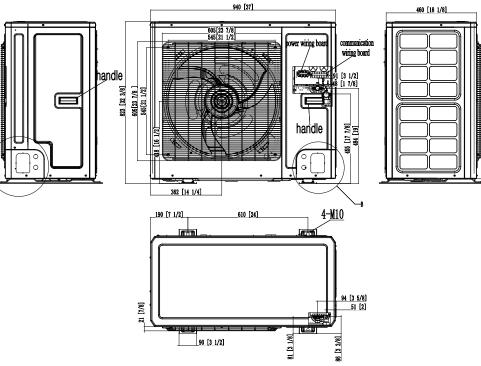
• Capacities are obtained at standard piping length of each outdoor model

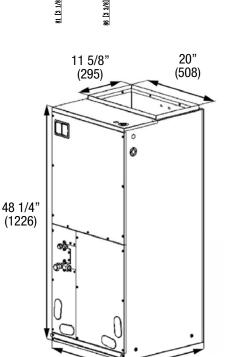


24 [1]

### 24K SIDE DISCHARGE HIGH STATIC HEAT PUMP SYSTEM AUH2436ZGDA2 / UUY24ZGDAB





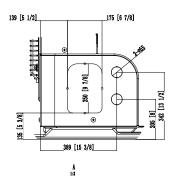



21 1/4"

(540)

21 1/4

(540)









# 36K SIDE DISCHARGE HIGH STATIC HEAT PUMP SYSTEM AUH2436ZGDA2 / UUY36ZGDAB

Job Name:	Approval:
Purchaser:	Date:
Submitted To:	Submitted By:
Construction:	Unit:
Reference:	Drawing #:



Electrical Requirement					
Power Supply	208/230V, 1 Phase, 60 HZ				
Operating Voltage Range	187~253 VAC				
Control Voltage	24VAC				
Recommended Fuse/Breaker Size	Indoor: 15A Electric Heaters: 5kW: 30A 8kW: 45A 10kW: 60A				
Outdoor MCA/MOP	24A/35A				

Operating Range					
Cooling	5~129°F (-5~54°C)				
Heating	-22~75°F (-30~24°C)				

Cooling Performance					
Rated Cooling Capacity	36,000 BTU				
SEER	18				
EER	10				
Moisture Removal	6.03 Pt./Hr				

Heating Performance				
Rated Heating Capacity	36,000 BTU			
HSPF	10			
Supplemental Electric Heat (optional) 5kW, 8kW, 10kW				

Piping	
Maximum Pipe Length	164 ft
Maximum Pipe Height Difference	50 ft
Connections The outdoor unit ships with flared soft copper adapters that are swaged for a brazed connection on the exterior of the outdoor unit.	3/8"(Discharge) 3/4"(Suction)

### ACCESSORIES

#### **Electric Heat Kits**

5kW Heater with 30A breaker (Model# UAZEH05A) 8kW Heater with 45A breaker (Model# UAZEH08A) 10kW Heater with 60A breaker (Model# UAZEH10A)





For more information visit us: www.geappliances.com/ductless



## 36K SIDE DISCHARGE HIGH STATIC HEAT PUMP SYSTEM AUH2436ZGDA2 / UUY36ZGDAB

Outdoor Unit AUH2436ZGDA					
Compressor	DC Inverter Driven Rotary				
Uncrated Dimension (HxWxD)	32 1/4 x 37 x 18 1/8 (820 x 940 x 460 mm)				
Crated (HxWxD)	38 1/4 x 42 3/4 x 22 1/2 (972 x 1086 x 572 mm)				
Outdoor Sound Rating dB	57				
Weight (Ship/Net)	240.3/217.2 lbs				
Factory Refrigerant Charge	R-410A (9.81 lbs)				

Indoor Unit UUY36ZGDAB					
Uncrated Dimension (HxWxD)	48 1/4 x 21 1/4 x 21 1/4 (1226 x 540 x 540 mm)				
Crated (HxWxD)	50 1/2 x 26 x 23 3/4 (1283 x 660 x 603 mm)				
Airflow CFM	1000				
Maximum Static Pressure W.C.	1.0				
Indoor Sound Level dB	47				
Weight (Ship/Net)	169.8/156.5 lbs				

#### HEATING CAPACITY DATA

	Indoor Set Temperature						
Outdoor	60°F (15°	C)	70°F (21°	C)	80°F (27°C)		
Air Temp DB	Maximum Heating Capacity (Btu/h)	Power Usage (w)	Max Heating Capacity (Btu/h)	Power Usage (w)	Max Heating Capacity (Btu/h)	Power Usage (w)	
-22°F (-30°C)	18,600	4,060	18,400	4,150	18,000	4,190	
-15°F (-26°C)	21,300	4,340	21,100	4,430	20,600	4,470	
-5°F (-21°C)	25,500	4,530	25,200	4,630	24,800	4,670	
5°F (-15°C)	31,000	4,200	30,000	4,800	26,000	4,200	
17°F (-8°C)	37,000	4,800	36,000	5,450	31,000	4,800	
32°F (0°C)	37,000	4,200	36,000	4,800	33,000	4,850	
47°F (8°C)	38,500	3,150	38,000	3,600	33,000	3,100	
60°F (15°C)	38,500	2,900	38,000	3,150	30,000	2,700	

#### **COOLING CAPACITY DATA**


	Indoor Set Temperature								
Outdoor	70°F (21°C)			75°F (24°C)			80°F (27°C)		
Air Temp DB	Total Capacity (Btu/h)	Power Usage (w)	SHR	Total Capacity (Btu/h)	Power Usage (w)	SHR	Total Capacity (Btu/h)	Power Usage (w)	SHR
50°F (10°C)	23,400	2,200	70%	30,600	2,400	70%	36,000	2,500	70%
65°F (18°C)	23,400	2,280	70%	30,600	2,500	70%	36,000	2,600	70%
75°F (24°C)	23,400	2,350	70%	30,600	2,600	70%	36,000	2,700	70%
85°F (30°C)	23,400	2,400	70%	30,600	2,800	70%	37,000	3,100	70%
95°F (35°C)	23,400	2,610	70%	30,600	3,100	70%	37,000	3,600	70%
105°F (41°C)	23,400	3,680	69%	30,600	4,370	69%	36,000	4,400	69%
115°F (46°C)	21,450	3,440	71%	28,050	4,080	71%	33,000	4,100	71%

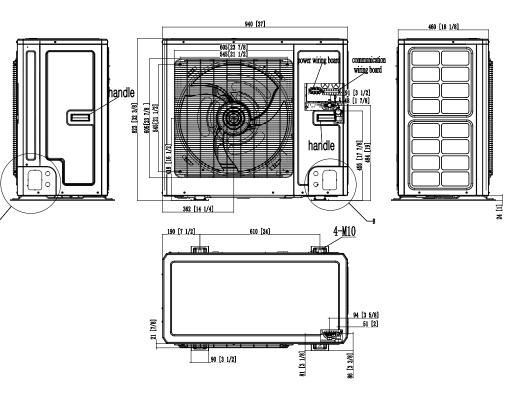
• Capacity output and power usage are measured approximately at 50% indoor RH.

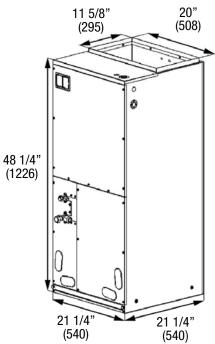
• Capacities are obtained at standard piping length of each outdoor model




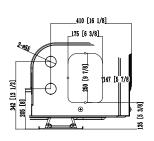
### 36K SIDE DISCHARGE HIGH STATIC HEAT PUMP SYSTEM AUH2436ZGDA2 / UUY36ZGDAB















## 48K SIDE DISCHARGE HIGH STATIC HEAT PUMP SYSTEM AUH4860ZGDA2 / UUY48ZGDAB

Job Name:	Approval:
Purchaser:	Date:
Submitted To:	Submitted By:
Construction:	Unit:
Reference:	Drawing #:



### ACCESSORIES

#### **Electric Heat Kits**

10kW Heater with 60A breaker (Model# UAZEH10A) 15kW Heater with 30A and 60A breakers (Model# UAZEH15A) 20kW Heater with 60A and 60A breakers (Model# UAZEH20A)

Electrical Requirement				
Power Supply 208/230V, 1 Phase, 60 H				
Operating Voltage Range	187~253 VAC			
Control Voltage	24VAC			
Recommended Fuse/Breaker Size	Indoor: 15A Electric Heaters: 10kW: 60A 15kW: 30A + 60A 20kW: 60A + 60A			
Outdoor MCA/MOP	35A/45A			

Operating Range				
Cooling	5~129°F (-5~54°C)			
Heating	-22~75°F (-30~24°C)			

Cooling Performance				
Rated Cooling Capacity 48,000 BTU				
SEER	18			
EER	11.5			
Moisture Removal	6.03 Pt./Hr			

Heating Performance				
Rated Heating Capacity 48,000 BTU				
HSPF	10.5			
Supplemental Electric Heat (optional)	10kW, 15kW, 20kW			

Piping	
Maximum Pipe Length	98 ft
Maximum Pipe Height Difference	50 ft
Connections The outdoor unit ships with flared soft copper adapters that are swaged for a brazed connection on the exterior of the outdoor unit.	3/8"(Discharge) 3/4"(Suction)







## 48K SIDE DISCHARGE HIGH STATIC HEAT PUMP SYSTEM AUH4860ZGDA2 / UUY48ZGDAB

Outdoor Unit AUH4860ZGDA				
Compressor	DC Inverter Driven Rotary			
Uncrated Dimension (HxWxD)	53 3/4 x 42 3/4 x 14 5/8 (1365 x 1085 × 370 mm)			
Crated (HxWxD)	59 1/4 x 45 3/8 x 19 3/8 (1505 x 1153 × 493 mm)			
Outdoor Sound Rating dB	58			
Weight (Ship/Net)	308.6/337.3 lbs			
Factory Refrigerant Charge	R-410A (14.33 lbs)			

Indoor Unit UUY48ZGDAB				
Uncrated Dimension (HxWxD)	57 x 24 3/4 x 21 1/4 (1448 x 630 × 540 mm)			
Crated (HxWxD)	59 3/8 x 27 2/8 x 26 (1508 x 693 × 660 mm)			
Airflow CFM	1380			
Maximum Static Pressure W.C.	1.0			
Indoor Sound Level dB	50			
Weight (Ship/Net)	202.8/218.3 lbs			

#### HEATING CAPACITY DATA

	Indoor Set Temperature					
Outdoor	60°F (15°C)		70°F (21°C)		80°F (27°C)	
Air Temp DB	Maximum Heating Capacity (Btu/h)	Power Usage (w)	Max Heating Capacity (Btu/h)	Power Usage (w)	Max Heating Capacity (Btu/h)	Power Usage (w)
-22°F (-30°C)	26,600	5,580	26,400	5,700	25,800	5,750
-15°F (-26°C)	30,000	5,780	28,500	5,900	27,900	5,960
-5°F (-21°C)	34,500	6,070	34,200	6,200	33,500	6,260
5°F (-15°C)	43,900	6,470	43,000	6,920	39,700	6,660
17°F (-8°C)	48,500	5,980	48,000	6,880	44,000	6,480
32°F (0°C)	48,500	5,680	48,000	5,800	47,000	5,860
47°F (8°C)	48,500	3,850	50,000	4,210	47,500	4,320
60°F (15°C)	52,500	4,560	52,000	4,650	49,000	4,250

#### **COOLING CAPACITY DATA**


	Indoor Set Temperature								
Outdoor	70°F (21°C)		75°F (24°C)		80°F (27°C)				
Air Temp DB	Total Capacity (Btu/h)	Power Usage (w)	SHR	Total Capacity (Btu/h)	Power Usage (w)	SHR	Total Capacity (Btu/h)	Power Usage (w)	SHR
50°F (10°C)	29,640	2,580	71%	40,800	3,000	71%	48,000	3,400	73%
65°F (18°C)	29,800	2,650	73%	40,800	3,560	73%	48,000	3,750	73%
75°F (24°C)	31,200	2,980	72%	40,800	3,650	72%	48,000	3,850	72%
85°F (30°C)	31,200	3,140	73%	40,800	3,850	73%	48,900	4,100	73%
95°F (35°C)	31,200	3,480	73%	40,800	4,130	73%	48,900	4,720	73%
105°F (41°C)	29,800	4,020	71%	40,800	5,030	71%	48,000	5,300	71%
115°F (46°C)	27,270	3,880	74%	35,400	4,710	74%	43,500	4,860	74%

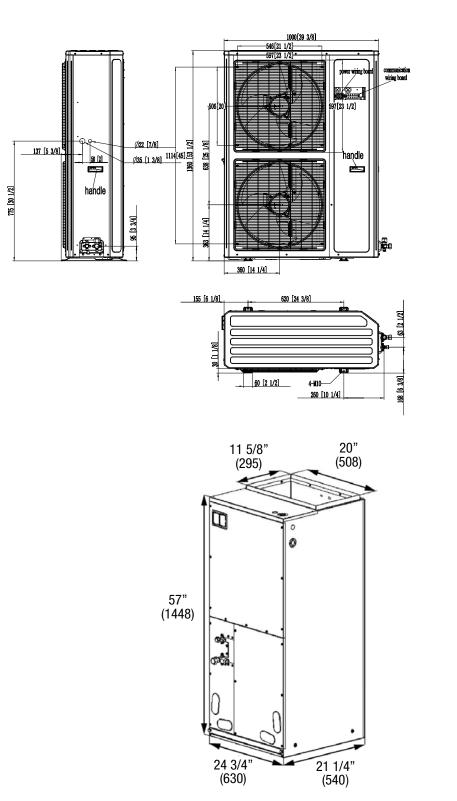
• Capacity output and power usage are measured approximately at 50% indoor RH.

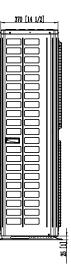
• Capacities are obtained at standard piping length of each outdoor model



# 48K SIDE DISCHARGE HIGH STATIC HEAT PUMP SYSTEM AUH4860ZGDA2 / UUY48ZGDAB









## 60K SIDE DISCHARGE HIGH STATIC HEAT PUMP SYSTEM AUH4860ZGDA2 / UUY60ZGDAB

Job Name:	_ Approval:
Purchaser:	Date:
Submitted To:	
Construction:	
Reference:	Drawing #:



### ACCESSORIES

#### **Electric Heat Kits**

10kW Heater with 60A breaker (Model# UAZEH10A) 15kW Heater with 30A and 60A breakers (Model# UAZEH15A) 20kW Heater with 60A and 60A breakers (Model# UAZEH20A)

Electrical Requirement				
Power Supply 208/230V, 1 Phase, 60 H				
Operating Voltage Range	187~253 VAC			
Control Voltage	24VAC			
Recommended Fuse/Breaker Size	Indoor: 15A Electric Heaters: 10kW: 60A 15kW: 30A + 60A 20kW: 60A + 60A			
Outdoor MCA/MOP	35A/45A			

Operating Range				
Cooling	5~129°F (-5~54°C)			
Heating	-22~75°F (-30~24°C)			

Cooling Performance					
Rated Cooling Capacity	54,000 BTU				
SEER	17				
EER	10.5				
Moisture Removal	6.03 Pt./Hr				

Heating Performance					
Rated Heating Capacity	54,000 BTU				
HSPF	10				
Supplemental Electric Heat (optional)	10kW, 15kW, 20kW				

Piping	
Maximum Pipe Length	98 ft
Maximum Pipe Height Difference	50 ft
Connections The outdoor unit ships with flared soft copper adapters that are swaged for a brazed connection on the exterior of the outdoor unit.	3/8"(Discharge) 3/4"(Suction)







## 60K SIDE DISCHARGE HIGH STATIC HEAT PUMP SYSTEM AUH4860ZGDA2 / UUY60ZGDAB

Outdoor Unit AUH4860ZGDA					
Compressor	DC Inverter Driven Rotary				
Uncrated Dimension (HxWxD)	53 3/4 x 42 3/4 x 14 5/8 (1365 x 1085 × 370 mm)				
Crated (HxWxD)	59 1/4 x 45 3/8 x 19 3/8 (1505 x 1153 × 493 mm)				
Outdoor Sound Rating dB	58				
Weight (Ship/Net)	308.6/337.3 lbs				
Factory Refrigerant Charge	R-410A (14.33 lbs)				

Indoor Unit UUY60ZGDAB					
Uncrated Dimension (HxWxD)	57 x 24 3/4 x 21 1/4 (1448 x 630 × 540 mm)				
Crated (HxWxD)	59 3/8 x 27 2/8 x 26 (1508 x 693 × 660 mm)				
Airflow CFM	1600				
Maximum Static Pressure W.C.	1.0				
Indoor Sound Level dB	51				
Weight (Ship/Net)	202.8/218.3 lbs				

#### HEATING CAPACITY DATA

	Indoor Set Temperature						
Outdoor Air Temp DB	60°F (15°C)		70°F (21°	C)	80°F (27°C)		
	Maximum Heating Capacity (Btu/h)	Power Usage (w)	Max Heating Capacity (Btu/h)	Power Usage (w)	Max Heating Capacity (Btu/h)	Power Usage (w)	
-22°F (-30°C)	28,400	6,220	27,000	6,350	26,000	6,410	
-15°F (-26°C)	33,000	6,370	32,000	6,700	31,000	6,560	
-5°F (-21°C)	38,000	6,610	37,000	7,000	35,000	6,820	
5°F (-15°C)	45,000	6,960	44,000	7,160	42,000	7,170	
17°F (-8°C)	50,000	6,660	49,000	7,100	45,000	6,870	
32°F (0°C)	55,000	6,470	54,000	6,600	52,000	6,660	
47°F (8°C)	55,000	4,400	56,000	5,300	52,000	5,050	
60°F (15°C)	60,600	5,300	60,000	5,400	50,000	4,400	

#### **COOLING CAPACITY DATA**

	Indoor Set Temperature								
Outdoor	70°F (21°C)			75°F (24°C)			80°F (27°C)		
Air Temp DB	Total Capacity (Btu/h)	Power Usage (w)	SHR	Total Capacity (Btu/h)	Power Usage (w)	SHR	Total Capacity (Btu/h)	Power Usage (w)	SHR
50°F (10°C)	30,500	2,680	70%	45,900	3,900	70%	54,000	4,120	69%
65°F (18°C)	30,500	2,720	69%	45,900	4,030	70%	54,000	4,250	70%
75°F (24°C)	32,100	3,100	70%	45,900	4,180	70%	54,000	4,400	70%
85°F (30°C)	32,100	3,250	70%	45,900	4,320	70%	55,000	4,650	70%
95°F (35°C)	32,100	3,600	70%	45,900	4,790	70%	55,000	5,410	70%
105°F (41°C)	30,100	4,100	69%	45,900	6,200	69%	54,000	6,650	69%
115°F (46°C)	28,000	4,000	71%	36,000	5,000	71%	46,000	5,700	71%

• Capacity output and power usage are measured approximately at 50% indoor RH.

Capacities are obtained at standard piping length of each outdoor model



### 60K SIDE DISCHARGE HIGH STATIC HEAT PUMP SYSTEM AUH4860ZGDA2 / UUY60ZGDAB

