

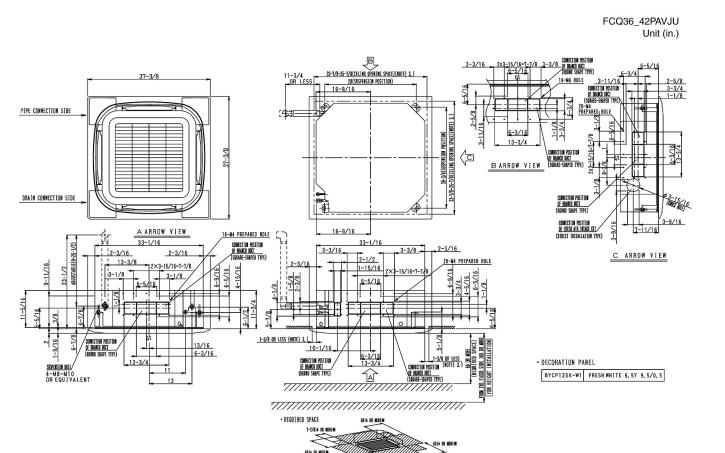
Project Name:			
Location:		Approval:	
Engineer:		Date:	
Submitted to:		Construction:	
Submitted by:		Unit #:	
Reference:		Drawing #:	
Performance			
Indoor Unit Model No:	FCQ36PAVJU	Indoor Unit Type:	Round Flow Cassette
Outdoor Unit Model No:	RZQ36PVJU9	Condensing Unit Type:	SkyAir Heat Pump
Rated Cooling Capacity (Btu/hr):	36000		Indoor: 80°F DB/67°F WB
Sensible Capacity (Btu/hr):	28600	Rated Cooling	Outdoor: 95°F DB/75°F WB
Max/Min Cooling Capacity (Btu/hr / kl		Conditions	Gatago:: 60 1 22/76 1 112
Cooling Input Power (kW):	2.76		Indoor: 70°F DB/60°F WB
SEER:	17.5	Rated Heating	Outdoor: 47°F DB/43°F WB
Rated Heating Capacity (Btu/hr):	40000	Conditions	
Max/Min Heating Capacity (Btu/hr / k		Rated Piping Length(ft)	25
Heating Input Power (kW):	2.76	Rated Height Separation(ft)	0
Heating COP (Btu/hr / Btu/hr):	N/A	riated rieignt copaliation(ii)	
HSPF:	8.4		
11011.	<u> </u>		
Indoor Unit Details			
Power Supply (V/Hz/Ph:)	208-230/60/1ph	Airflow Rate (CFM wet coil)	1180/910/700
Power Supply Connections:	L1, L2, Ground	Moisture Removal (pt/h):	
Min Circuit Amps MCA (A):	1.4	Gas Pipe Connection (inch):	5/8
Max Overcurrent Amps MFA (A):	15	Liquid Pipe Connection (inch)	
	5/16x33-1/16x33-1/16	Condensate Connection (inch	
Panel (HxWxD):	2x37-3/8x37-3/8	Sound Pressure Level (dBA):	,
Net Weight (lbs):	55	Sound Power Level (dBA):	32
Weight with Panel (lbs):	67.2	Static Pressure Rated/Max (in	
	<u> </u>	(<u> </u>
Condensing Unit Details			
Power Supply (V/Hz/Ph):	208-230/60/1ph	Compressor Type:	Inverter
Power Supply Connections:	L1, L2, Ground	Capacity Control Range (%):	25 - 100
Min. Circuit Amps MCA (A):	27	Airflow Rate (CFM):	3740
Max. Overcurrent Amps MFA (A):	30	Gas Pipe Connection (inch):	5/8
Max. Starting Current MSC(A):		Liquid Pipe Connection (inch)	
Rated Load Amps RLA (A):	18.6	Sound Pressure Level (dBA):	
	15/16x35-7/16x12-5/8	Sound Power Level (dBA):	
Net Weight (lbs):	283	council one: Love: (ab) y.	
System Details			
Refrigerant Type:	R-410A	Max. Pipe Length (Vertical ft):	164 ft
Holding Refrigerant Charge (lbs):	8.8	Cooling Operation Range (%)	
Additional Charge (oz/ft):	0.036lbs/ft	Cooling Range w/Baffle (%):	0 - 115
Pre-charge Piping (Length ft):	0.030103/11	Heating Operation Range (%)	
Max. Pipe Length (Total ft):	230 ft	Heating Range w/Baffle (%):	0 - 77
iviax. I ipe Lerigili (Tulai II).	230 II	ricaling hange w/balle (F).	<u> </u>



Project Name:	
Location:	Approval:
Engineer:	Date:
Submitted to:	Construction:
Submitted by:	Unit #:
Reference:	Drawing #:

Dimensional Drawing - Indoor Unit

FCQ36PAVJU



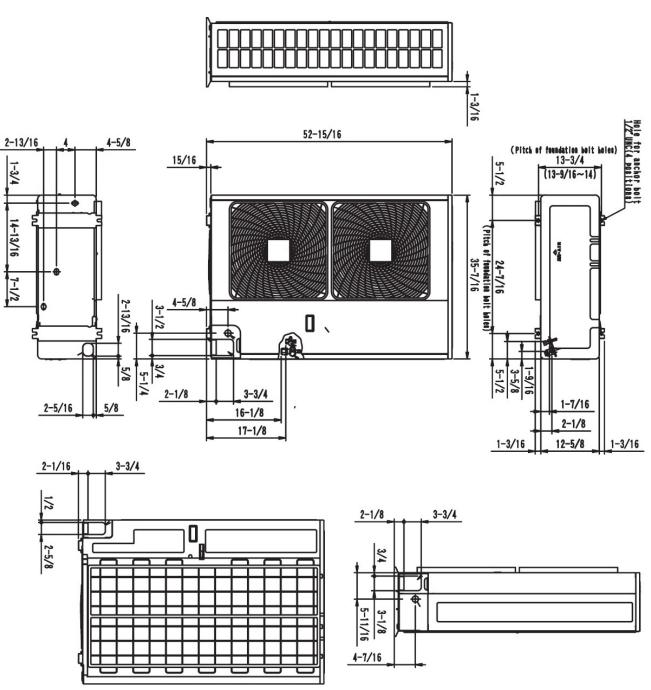
WHEN THE EXHAUST GRILLE IS CLOSING, THE REQUIRED SPACE IS 19-11/16 INCHES OR MORE.
WHEN UNITING AND CLOSING A CORNER PART (BOTH RIGHT AND LEFT OF THE EXHAUST GRILLE
TO CLOSE), IT IS 7-7/8 INCHES OR MORE.



Project Name:		
Location:	Approval:	
Engineer:	Date:	
Submitted to:	Construction:	
Submitted by:	Unit #:	
Reference:	Drawing #:	

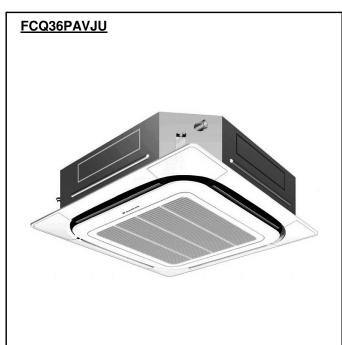
Dimensional Drawing - Condensing Unit

RZQ36PVJU9





Project Name:		
_ocation:	Approval:	
Engineer:	Date:	
Submitted to:	Construction:	
Submitted by:	Unit #:	
Reference:	Drawing #:	



FCQ36PAVJU Std U.S. Warranty: 7yrs Compressor, 5yrs Parts



RZQ36PVJU9 Std U.S. Warranty: 7yrs Compressor, 5yrs Parts