VICTORY VGH RESIDENTIAL BOILER SERIES





High Efficiency Wall Mount Condensing Gas Boiler

Boiler Features

- Files and street his basis and
- Enhanced water-tube heat exchanger
 Easy to use 8 setup centrel. Full text and graphic

Slant Fin.

- Easy to use & setup control-Full text and graphical interface
- Built in boiler circulator on all models
- 10:1 turndown
- Up to 150' equivalent feet of venting and 150' equivalent feet of intake air
- Combi Models DHW input exceeds Space Heating input by as much as 25%
- Built for Easy Serviceability

Control Features

- Full text control and data log
- Error logging with Time and date stamp
- Outdoor reset with boost function
- Cascade control up to 16 boilers
- Remote access Capable



RESIDENTIAL





www.slantfin.com

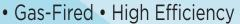
Efficienc



We Build Trust and Comfort



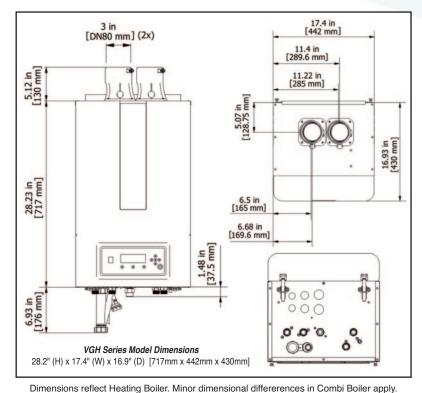
VICTORY VGH RESIDENTIAL BOILER SERIES



• Energy Star Rated • Wall Mount



Model	CH Input, MBH		DOE Heating	AHRI Net Ratings Water,	AFUE	Max Exhaust Intake Length		Supply / Return DHW Inches	Supply / Return CH Inches	Empty Weight	Flue Connection
	Min	Max	Capacity	MBH	%	2"	3"	(Male Threads)	(Male Threads)	Lbs. (kg)	inch (mm)
VGH 80 CH	8	80	75	65	95.2	50/50	150/150	NPT 3/4"	NPT 3/4"	77.2 (35)	3" (80)
VGH 90 CO	9.1	80	75	65	95.2	50/50	150/150	NPT 1/2"	NPT 3/4"	78.3 (35.5)	3" (80)
VGH 100 CH	10	100	93	81	95.2	40/40	150/150	NPT 3/4"	NPT 3/4"	79.4 (36)	3" (80)
VGH 120 CH	12	120	112	97	95.2	30/30	150/150	NPT 3/4"	NPT 3/4"	88.2 (40	3" (80)
VGH 150 CH	15	150	140	122	95.2	20/20	100/100	NPT 3/4"	NPT 3/4"	98.1 (44.5)	3" (80)
VGH 150 CO	15	120	112	97	95.2	20/20	100/100	NPT 1/2"	NPT 3/4"	90.4 (4.1)	3" (80)
VGH 180 CH	18	180	168	146	95.2	20/20	100/100	NPT 3/4"	NPT 3/4"	98.1 (44.5)	3" (80)
VGH 200 CO	20	180	168	146	95.2	20/20	100/100	NPT 1/2"	NPT 3/4"	102.5 (46.5)	3" (80)



Our VGH Residential Series boasts 95% efficiency, with a a stainless steel heat exchanger for durability, superior heating and corrosion resistance with an easy to use control that spans the entire VGH product family from residential to commercial.

쓝 HEAT EXCHANGER DESIGN

The ASME and National Board certified new and improved heat exchanger has larger waterways, for increased performance. All models are lightweight (all under 103 lbs.), wall hung and designed for easy access.

K COMBUSTION DESIGN

The VGH Residential series features a 10:1 turndown ration. The stainless steel pre-mix burner for efficient combustion and clean operation. All models are field convertible to propane.

쓝 VENTING

The VGH is a direct vent, sealed combustion boiler. It features a 3 in 1 one vent connector with an analyzer test port on exhaust and intake. It is rated for vent lengths up to 150 ft on both air intake and venting

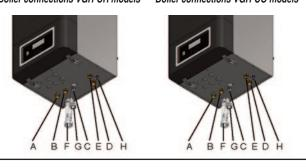
쓝 WARRANTY

Slant/Fin offers a full 5 year parts and labor warranty on the VGH boilers used in residential applications. This warranty is 100% backed by Slant/Fin and not a third party. When you have a warranty concern, who do you want put your trust with?

COMBI BOILER'S DHW FLOW RATE

Model	Flow Rate at T= 77°F
VGH-90-CO	2.3 / (8.7)
VGH-150-CO	3.4 / (12.9)
VGH-200-CO	4.6 / (17.4)

Boiler connections VGH-CH models Boiler connections VGH-CO models



Boiler Connections

- A Suppy CH
- B Indirect DHW Supply
- C Gas
- D Indirect DHW Return
- E Return CH
- F Condensate trap clean out
- G Condensate drain
- H Manual drain



U.S.A. Slant/Fin Corporation • 100 Forest Drive Greenvale, NY 11548 • 516-484-2600 www.slantfin.com

Canada

Slant/Fin LTD/LTEE • 400 Ambassador Drive, Mississauga, Ontario L5T 2 J3 • 905-677-8400 www.slantfin.ca